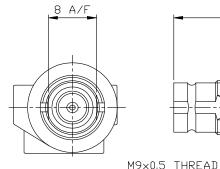
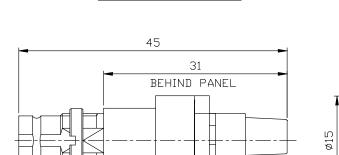


# BALUN 1.6/5.6 (F) TO 3 POLE IDC <u>75-120 Ω, 2-8 Mbit/s</u> BULKHEAD MOUNT

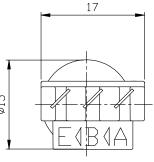
# B13 003 010





 $\oplus$ 

Ø2.8



### ELECTRICAL

Matching Impedance:	75 ohm unbalanced coaxial to 120 ohm balanced twisted pair.
Bit Rates:	2Mbit/s and 8Mbit/s as ITU-T Recommendation G.703 Line Code.
Return Loss:	2Mbit/s exceeds G.703 requirements (>25dB @ 51 ~ 3072kHz)
	8Mbit/s as per G.703 requirements.
Insertion Loss:	<0.16dB for 2 Mbit/s service (51 ~ 3072kHz)
	<0.3dB for 8Mbit/s service (211kHz ~12.672MHz)
Cross Talk:	>80dB from 51kHz to 12.672MHz between 2 baluns mounted 20mm apart.
Pulse Shape:	2Mbit/s and 8Mbit/s as per G.703
Isolation Voltage:	250V DC for 1 minute between windings.
Signal Levels:	2.37V nominal peak voltage for 2Mbit/s and 8Mbit/s at the coaxial end as per G.703

#### MATERIALS

Outer Contact: Insulator: Inner Contact: Body and Nut: Outer Sleeve and Base Moulding: IDC Moulding: Brass Alloy AS 1567 Type 385. Finish Cu/Ni/Au PTFE Beryllium Copper. Finish Cu/Ni/Au Brass Alloy AS 1567 Type 385. Finish Body Cu/Ni/Sn, Nut Cu/Ni5b Noryl Black Polyester White

## COAXIAL CONNECTOR (75 ohm)

1.6/5.6 Series: To IEC 169-13.

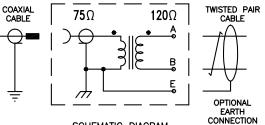
# **IDC CONTACTS**

Wire Size:

Mating Cycles:

Finish:

0.4mm to 0.65mm conductor diameter, Insulation diameter 0.7mm to 1.4mm. Silver plated 50



SCHEMATIC DIAGRAM

## ENVIRONMENTAL

Working Temperature: -30 ℃ to 75 ℃

### **TERMINATION**

IDC Termination: Panel Mounting: Krone Connecting Tool Part No. 6089 2 003-00 Spanner Part No. A009007.



Phone: +61 2 9877 5555 Fax: +61 2 9877 5500 5-11 Mellor Street, West Ryde NSW 2114, Australia E-mail: connect@acande.com.au www.acande.com