Table of Contents

"F" Series

2	Panel Mount
8	Splices
10	Bulkhead Mount
10	Precision GF-81 Style
14	PC Board Mount & Pus

sh-On PC Board Mount & Straight Launch 15 17 PC Board Mount & Edge Launch 18 PC Board Mount & Right Angle Launch 20 **Quick Disconnects**

Cable Connectors

21	DataGrade™
21	DataGrade

- UltraEase™ "F" Series 59 & 6 22
- 22 UltraSeal® "F" Series 7 & 11
- UltraSeal® Compression BNC for HEC 22
- 360 "F" Series 59 & 6 360 "F" Series 7 & 11 23
- 23
- USA "F" Series 24
- Plenum "F" Series 25
- Mini/Semi-Rigid "F" Series 26
- RG-179 "F" Series 27
- 28 Coax

GSK Connectors

32 GSK Male - Panel Mou	ale - Panel Mount
-------------------------	-------------------

- 33 **GSK Adapter**
- **GSK Panel Mount**
- GSK Panel Mount/PCB Mount 35
- GSK PCB Mount 36

Fiber Optic

Fiber Optic

BNC & TNC Connectors

40	BNC Crimp Tools
40	BNC Connectors
43	TNC Connectors

N Connectors

N Connectors 46

Adapters

Adapters

Special Connectors

58 **Special Connectors**

Terminators

- 60 **Terminators**
- 62 **DataGrade Terminators**

Hardware

- Hardware Inserts 63 64 Hardware Plugs 65 Hardware Caps & Nuts
- Hardware Nuts & Washers
- Hardware Washers & Insulator Bushing 67

Cable Assemblies

Cable Assemblies 68

Tools

70 **Crimp Tools**

Appendix

- 72 **Hole Cutout Sizes**
- 73 **Glossary of Terms**
- 74 Index
- 76 **Terms and Conditions**
- **Application for Credit** 77
- 78 Contact Information
- 79 Request Form
- **Reference Notes**



Who We Are

Corning Gilbert Inc. is the pioneering leader in the engineering, development and production of quality coaxial connectors for cable television, broadband, military telecommunications and wireless systems for use in the RF range from DC up to 65 Ghz. In operation since 1957, our products are the favored connectors of choice for designengineers seeking high performance machined interconnects to meet OEM specifications.

We offer a full range of standard and custom coaxial connectors, adapters and cable assemblies to meet customer OEM, LAN, and data transmission requirements. Our connectors and adapters are designed for dependability and superior electrical characteristics. They are used in a wide range of applications such as VSAT, DSS, Process Control Systems, HFC nodes, amplifiers and headend equipment in commercial and MIL Spec grades and are designed in 75 and 50 ohm characteristic impedance. Our broadband and baseband OEM network cable products provide solutions for interconnection requirements and offer the highest quality in wiring. Our commitment is to provide total quality, technical innovation and superior customer satisfaction Our core technical competencies are RF connector design including mechanical and electrical characterization, metals and plastic materials science, high volume precision machining, and assembly operations.

With Corning Gilbert's vast experience and history in connector design our design staff is able to continually develop new products that meet our customer's most challenging requirements. Customers appreciate Corning Gilbert's intelligent designs, which provide ease of installation, flexibility and reliability.

Corning Gilbert has three manufacturing facilities with over 500,000 square feet collectively. Our products are sold globally, with locations in Phoenix and Glendale, Arizona and Vordingborg, Denmark. All facilities meet ISO 9001 standards and follow stringent production guidelines providing our customers with the highest level of reliability, consistency and quality. We certify each order with quality control testing data, certificates of compliance and detailed product descriptions. These rigorous standards ensure we will exceed established industry guidelines. Corning Gilbert, connectivity solutions you can count on!

Established in 1851, Corning Incorporated (www.corning.com) creates leading-edge technologies for the fastest growing markets of the world's economy. Corning manufactures optical fiber, cable and photonic products for the telecommunications industry; and high-performance displays and components for television, information technology and other communications-related industries. The company also uses advanced materials to manufacture products for scientific, semiconductor and environmental markets.



Customer Care

Service and Support

We are dedicated to providing our customers with prompt responsiveness and make it easy for you to do business with us. From your initial contact, we will assist you through:

- · the quotations and sales processes,
- · provision of on-going order status,
- · procurement of product samples, and
- · coordination of order delivery and invoicing.

Our Customer Care Team will assist you in locating the nearest Corning Gilbert Sales Representative. If your preference is to buy through a distributor, we can refer you to the closest distributor in your area. Customer Care support is available during the week (Monday - Friday) from 7:00 a.m. to 5:00 p.m. (Pacific Standard Time in summer, Mountain Standard Time in winter) at 800-528-5567; international contact +1 623-245-1050. Customer Care e-mail is also available at info-gilbert@corning.com or visit our website at www.corning.com/corninggilbert.

Technical Support

For ready access to a broad range of technical information contact our Technical Support Team:

800-528-0199 ext. 8300 (U.S. and Canada) +1-623-245-1050 (International) email techinfo-gilbert@corning.com

Our technical support team is available to answer your calls Monday through Friday from 7:00 am to 5:00 pm (Pacific Standard Time in summer, Mountain Standard Time in winter).

North American Operations

Corning Gilbert Broadband Products

Phone: 800 528 5567 (U.S. and Canada)

(01) 623 245 1050 (International)

Fax: 800 344 6358 (U.S. and Canada)

(01) 623 939 3538 (International)

website: www.corning.com/corninggilbert

e-mail: info-gilbert@corning.com

International Sales Offices Brazil, China, Czech Republic,

France, India, Puerto Rico, Singapore, United Kingdom

European Operations

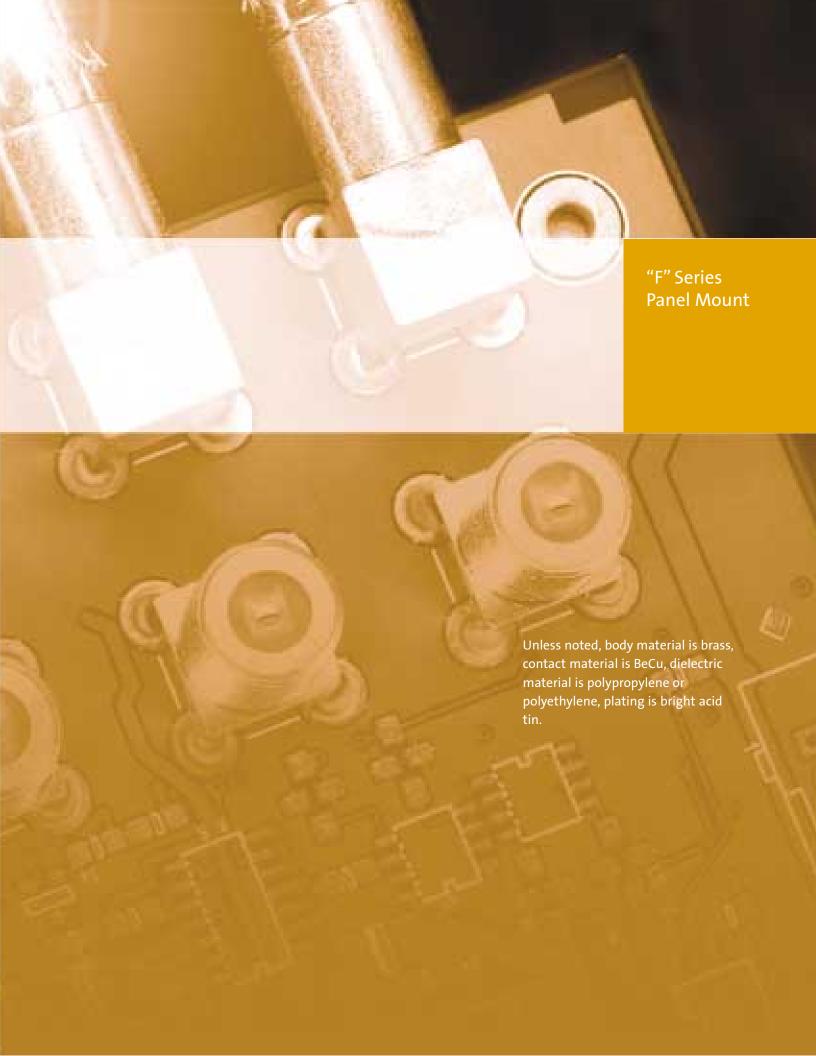
Corning Cabelcon Broadband Products

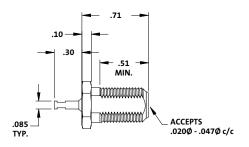
Phone: +(45) 55 98 55 99

Fax: +(45) 55 98 55 04

website: www.cabelcon.dk

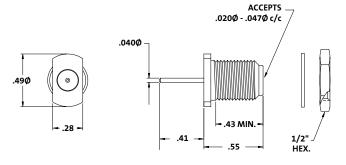






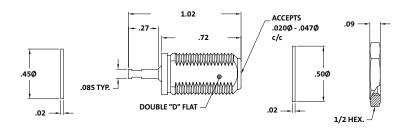
Catalog Number	THD Flats
GF-61-AS	DD
NS-3243-1	None

Flat Solder Tab Panel Mount Note: Contact fixed parallel to hex flat on NS-3243-1



Catalog Number NS-3594-1

Round Solder Post Panel Mount

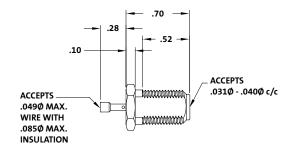


 Catalog Number
 THD Flats

 NS-8086-1
 None

 NS-3139-1
 DD

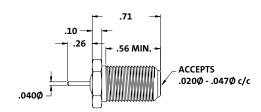
Flat Solder Post Panel Mount w/ Retaining Ring Catalog Number Dielectric THD Flats
NS-6888-1 PTFE DD



Note: Contact per MIL M39029/32-259

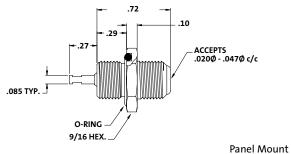
High Current Capabilities Panel Mount

Catalog Number Insulator NS-2793-1 PTFE



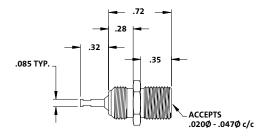
Panel Mount Pressure Sealed

Catalog Number GF-61-A-MOD



with O-Ring Seal

Panel Mount

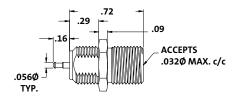


 Catalog Number
 THD Flats

 GF-61-AA
 DD

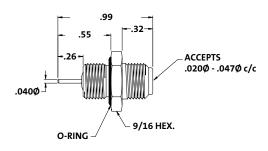
 GF-61-A
 None

Flat Solder Tab Panel Mount Center Hex



Catalog Number THD Flats
GF-61 DD

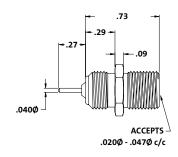
2Ghz Panel Mount w/o O-Ring



Catalog Number Insulator
GF-61-SA PTFE

Pressure Sealed Panel Mount with O-Ring Catalog Number Insulator

NS-3175-1 PTFE

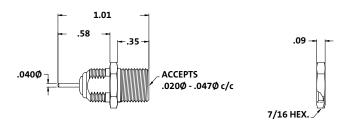


Note: Thread Relief can be used to accomodate O-Ring

Pressure Sealed Panel Mount

Catalog Number Insulator

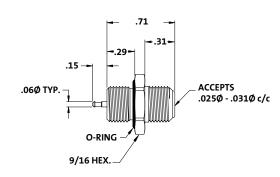
NS-2794-1 PTFE



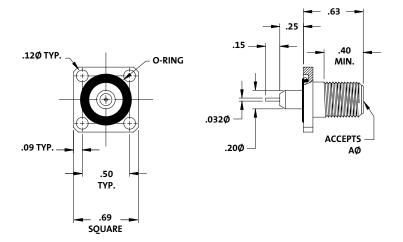
Panel Mount w/ all PTFE Insulators

Catalog Number

GF-61-S



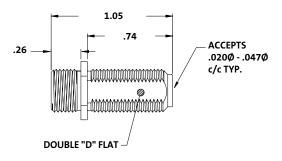
2 GHz Panel Mount with O-Ring



Catalog Number	ΑØ	Insulator	
NS-3624-1	.025031	PTFE	
NS-3624-3	.036040	PTFE	
NS-3624-9	.029033	PTFE	

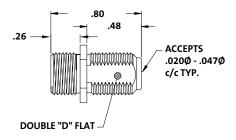
2 GHz Bulkhead Flange Mount with O-Ring





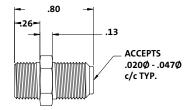
Catalog Number	THD Flats
GF-81	None
NS-2980-3	DD
NS-2980-7	SD

Standard Splice Phosphor Bronze Contact



Catalog Number	THD Flats
GF-81-A	None
NS-2980-1	DD
NS-2980-5	SD

Compact Splice

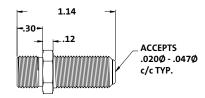


Catalog Number GF-81-C

Wide Hex Splice

Catalog Number

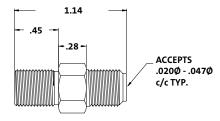
GF-81-S



Long Splice

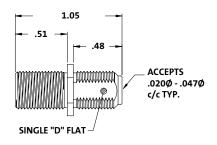
Catalog Number

GF-81-B

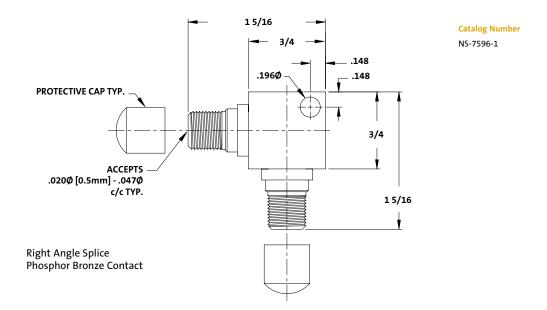


Extra Wide Hex Splice

Catalog Number	THD Flats	Contact Plating	Insulator
NS-2980-15	SD	Sn	PTFE
NS-2980-19	SD	AU	PTFE
NS-2980-9	חח	Sn	PP



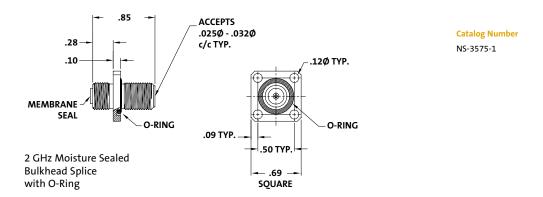
Center Hex Splice Phosphor Bronze Contact



Precision GF-81 Style

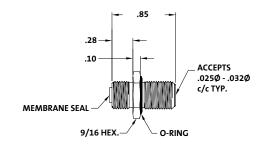
The Corning Gilbert line of precision GF-81 connectors is available in both sealed and non-sealed configurations.

The sealed configurations utilize a unique, low durometer, rubber membrane seal which provides a moisture-resistant barrier to protect the contact of the connector, even after multiple matings. The contact is a precision machined socket. This machined socket has a limited contact diameter range which it can accommodate. Selection of the proper size socket for the cable being used is necessary. A solution to this limitation is the use of Corning Gilbert DataGrade™ connectors with a .032∅ center pin which will allow any cable to safely be mated with the socket.



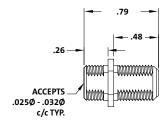
Catalog Number

NS-3575-3



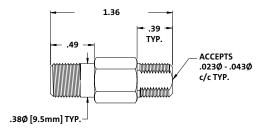
2 GHz Moisture Sealed Panel Mount Splice

Catalog Number	THD Flats
GF-81-HP-59	None
GF-81-HP-59-DD	DD



2 GHz Standard Splice

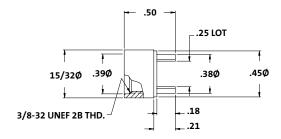
Catalog Number	THD Flats	
GF-81-HFB	None	
GF-81-HFB-D	SD	
GF-81-HFB-DD	DD	



3 GHz Standard Splice



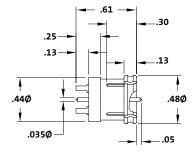




Catalog Number GF-1007-1

PCB Threaded Adapter

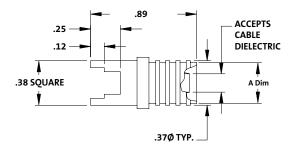
Note: Used to adapt 61 style panel mount to pcb mount



Catalog Number

NS-6700-1

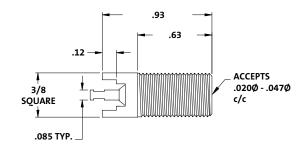
PCB Male Push-On



Catalog Number	A Dim	Cable Type	
NS-3580-1	.290	RG-59	
NS-3580-3	.312	RG-59	
NS-3580-9	.342	RG-59	
NS-3580-5	.312	RG-6	
NC 2500 7	242	DC C	

PCB Direct Cable Attachment

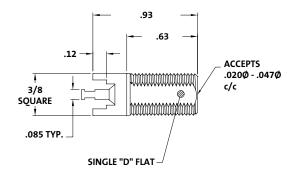
Catalog Number	Thd Flats	Dielectric
GF-61-APC	None	PP
NS-5662-1	None	PTFE



Vertical PCB Mount

Catalog Number

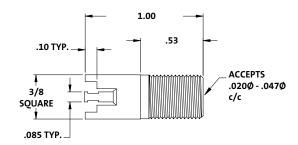
NS-3396-1



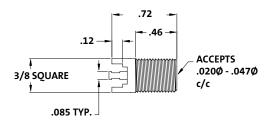
Vertical PCB Mount

Catalog Number

GF-1103-1

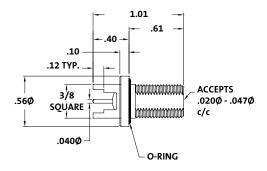


Vertical High-Standoff PCB Mount



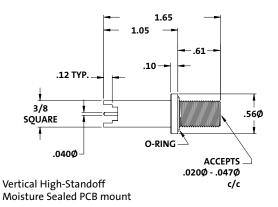
Catalog Number GF-61-APC/S

Vertical Reduced Height PCB Mount



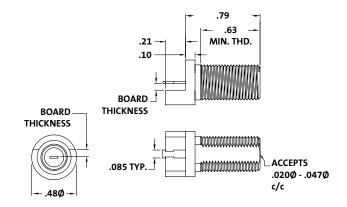
Catalog Number NS-6275-1

Vertical Moisture Sealed PCB Mount



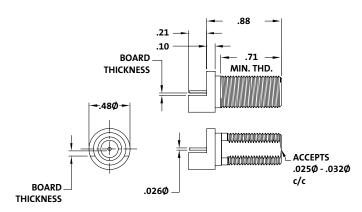
Catalog Number NS-6275-7

Catalog Number	Thd Flats	Contact Finish	
GF-61-PCE/064	None	Sn	
GF-61-PCE/064DD	DD	Sn	
NS-3436-17	None	Au	



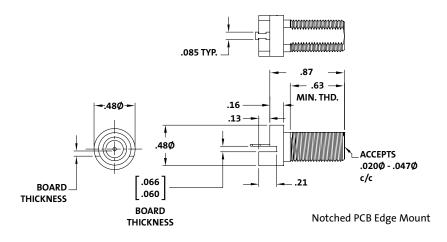
PCB Edge Mount

Catalog Number	Thd Flats
NS-3587-1	None
NS-3587-7	DD

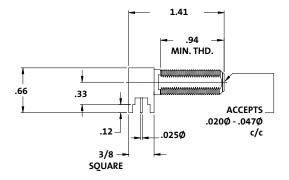


2 GHz Edge Mount

Catalog Numbe	er Thd Flats	Dielectric
NS-6605-1	SD (top)	PP
NS-6605-7	DD (top/bottom)	PP
NS-6605-13	SD (top)	PTFE
NS-6605-3	SD (side)	PP



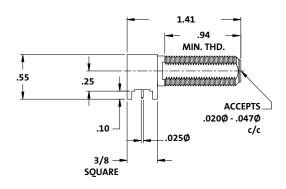
PC Board Mount & Right Angle Launch



Catalog Number Contact Finish

GF-61-APC/90-L	Sn
NS-5662-1	Au

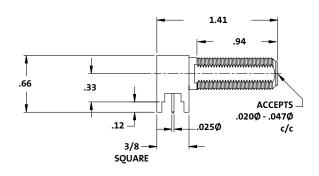
Long Right Angle PCB Mount



Catalog Number Contact Finish

NS-3292-7	Sn
NS-6767-9	Au

Low Profile Right Angle PCB Mount



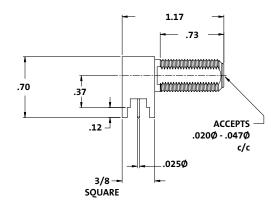
Standard Right Angle PCB Mount

Catalog Number	Thd Flats	Dielectric	
GF-61-APC/90	Sn	PP	
NS-3292-27	Sn	PTFE	

Catalog Number Body/Contact Plating

NS-9487-1

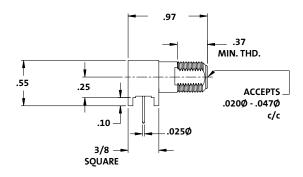
BA



Lengthened D-cut Right Angle PCB Mount

Catalog Number

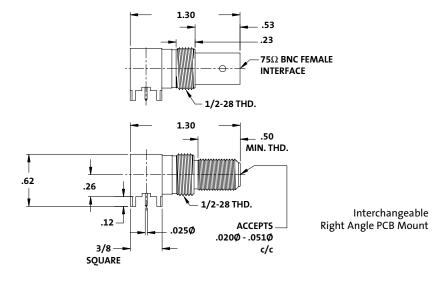
GF-61-APC/90-S

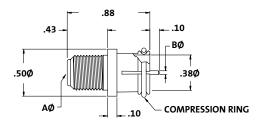


Compact Right Angle PCB Mount

Catalog Number Interface

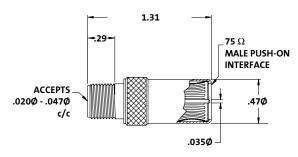
•	
NS-9710-3	F
NS-9710-7	BNC





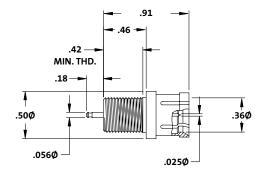
Catalog Num	ber Socket	ΑØ	ΒØ	Compression Ring
GPF-59	Flat Spring	.020047Ø	.040Ø	Wire
NS-2467-1	2 GHz	.025031Ø	.025Ø	Wire
NS-2467-3	2 GHz	.025031Ø	.025Ø	C-clip
NS-2467-5	2GHz	.025031Ø	.031Ø	C-clip
NS-2467-7	Flat Spring	.020047Ø	.040Ø	C-clip

Quick Disconnect Adapter



Catalog Number Plating 87535502 NiTin

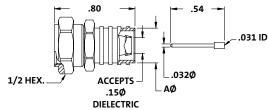
3 GHz Quick Disconnect Adapter



Catalog NumberBody/ContactPlatingInsulatorNS-2718-1BeCuBAPTFE

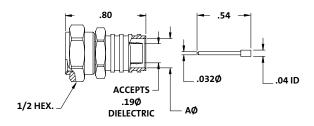
Panel Mount Quick Disconnect Adapter Unless noted, body and pin material is brass, insulator is PTFE, plating on components is BA.

Catalog Number	Pin Plating	ΑØ	Braid Coverage
NS-5809-7	Au	.290	Low % Single Braid
NS-5809-23	Sn	.290	Low % Single Braid
NS-5809-9	Au	.312	High % Single Braid
NS-5809-25	Sn	.312	
NS-5809-11	Au	.342	Quad Braid
NS-5809-27	Sn	.342	



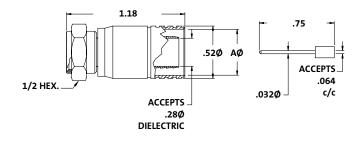
*DataGrade RG-59/U PVC

Catalog Number	Pin Plating	ΑØ	Braid Coverage
NS-5809-1	Au	.342	High % Single Braid
NS-5809-15	Sn	.342	
NS-5809-5	Au	.357	Quad Braid
NS-5809-19	Sn	.357	



*DataGrade RG-6/U PVC

Catalog Number	Pin Plating	ΑØ	
NS-7205-25	Au	.460	
NS-7205-23	Sn	.460	
NS-7205-31	Au	.480	
NS-7205-37	Sn	.480	

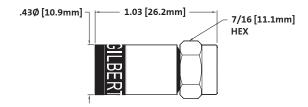


*DataGrade RG-11/U PVC

- Pin diameter of .032 optimized for data applications such as IEEE 802.4 and 802.7, MAP or Carrier Band
 - Suitable for use where "FD" P550 type connectors are recommended Gold plated pin available to assure the highest data integrity

 - Tin plated pin available for compatibility with tin sockets Bright alloy finish on body resists corrosive atmospheres found in many factories and is fully compatible with tin or nickel connectors
- Contoured end of pin eliminates the socket damage during mating associated with inserting cut end of cable center conductor into female port
 Use crimp tool G-CRT-188
 Consequently, belong the content of the content o
- See appendix hole cutout sizes for cable trim dimensions
- Request installation sheet G-1400-178 for use with General Instrument 5750 cable

UltraEase™ Compression "F" Series 59 & 6

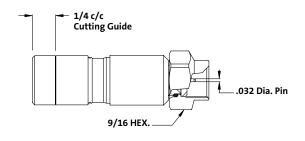


Catalog Number	Cable Type	Braid Coverage
GF-UE-59	Series 59	60% to Tri-Shield
GF-UE-59Q	Series 59	Quad
GF-UE-6	Series 6	60% to Tri-Shield
GF-UE-6Q	Series 6	Quad

UltraEase Series 59/6 Compression Connector

Note: For outdoor use

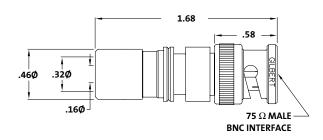
UltraSeal® Compression "F" Series 7 & 11



Catalog Number	Cable Size	Braid Coverage	
GAF-UST-7	RG-7	60% to Tri-Shield	
GAF-UST-7Q	RG-7	Quad Shield	
GAF-UST-11	RG-11	60% to Tri-Shield	
GAF-UST-110	RG-11	Ouad Shield	

UltraSeal Series 7/11 Compression Connector Note: For outdoor use

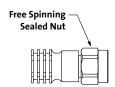
UltraSeal® Compression BNC for Headend Cable



UltraSeal BNC for Headend Cable Compression Connector

Catalog Number Cable Size
GA-BNC-US-59-HEC 59 HEC

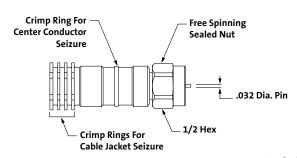
Catalog Number	Cable Size	Braid Coverage
GF-360-59	RG-59	60% to Tri-Shield
GF-360-59Q	RG-59	Quad Shield
GF-360-6	RG-6	60% to Tri-Shield
GF-360-60	RG-6	Ouad Shield



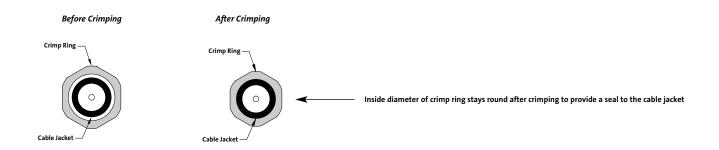
360 Series 59/6 Crimp Connector

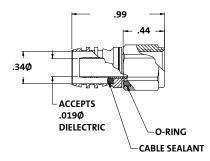
360 "F" Series 7 & 11

Catalog Number	Cable Size	Braid Coverage	
GAF-360-7	RG-7	60% to Tri-Shield	
GAF-360-7Q	RG-7	Quad Shield	
GAF-360-11	RG-11	60% to Tri-Shield	
GAF-360-110	RG-11	Ouad Shield	



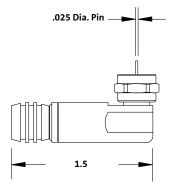
360 Series 7/11 Crimp Connector





Universal Series 59/6 Crimp Connector & Weathergrade Universal Series 59/6 Crimp Connector

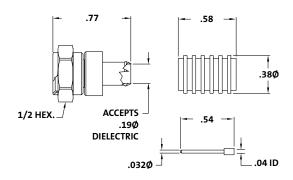
Catalog Number	Cable Size	Braid Coverage	
GF-59-AHS/USA	RG-59	60% to Quad	
GF-6-AHS/USA	RG-6	60% to Quad	
GFWL-59-AHS/USA	RG-59	60% to Quad	
GFWL-6-AHS/USA	RG-6	60% to Quad	



Right Angle Universal Series 59/6 Crimp Connector

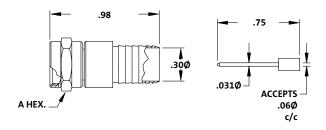
Catalog Number	Cable Size	Braid Coverage	
GF-59-RA-AHS/USA	RG-59	60% to Quad	
GF-6-RA-AHS/USA	RG-6	60% to Quad	

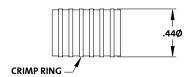
Catalog Number AØ Pin Plating NS-6044-1 .19 Au



DataGrade RG-6/U FD

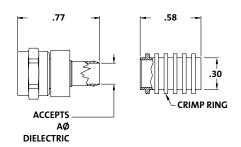
Catalog Number	Pin Plating	Braid Coverage	A Hex	
NS-5351-7	Sn		1/2	
NS-5351-9	Au		1/2	
NS-5351-1	BA	68%	7/16	
NS-5351-3	BA	96%	7/16	





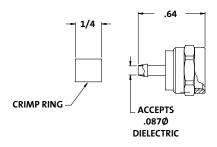
DataGrade RG-11/U Plenum & Standard RG-11/U Plenum

Catalog Number	ΑØ	Hex Crimp Across Flats	Cable
NS-5197-1	.15	.262	RG-59
NS-5197-9	.135	.262	
NS-5197-13	.16	.324	
NS-5197-15	.19	.324	RG-6
NS-5197-17	.19	.324	RG-6
NS-5197-19	21	38/1	

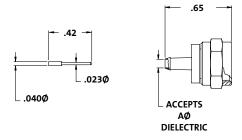


Standard Series 59/6 Plenum

Mini/Semi-Rigid "F" Series

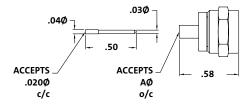


Mini-Coax Crimp Connector Catalog Number Hex Crimp Across Flats GF-MI .187



Conformable Coax Solder Connector

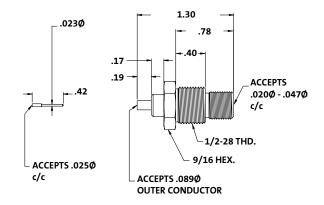
Catalog Number	Accepts AØ o/c	
NS-5427-1	.084	
NS-5427-3	.087	



Semi-Rigid Coax Solder Connector Catalog Number Accepts AØ o/c
NS-5427-5 .085

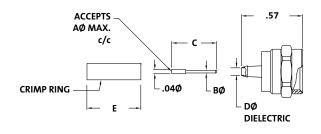
Catalog Number Accepts AØ o/c

NS-6792-11 .087



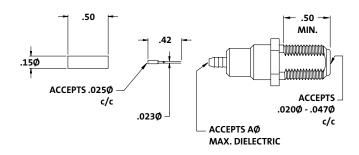
Female Conformable Coax Solder Connector

Catalog Number	Accepts AØ Max c/c	ВØ	C	Accepts DØ Max Dielectric	E
GF-1097-1	.025	.023	.42	.066	.5
GF-1097-5	.025	.023	.42	.100	.5
GF-1097-7	.025	.023	.42	.066	.250
GF-1097-13	.025	.032	.5	.066	.5
GF-1097-15*	.025	.032	.5	.066	.5
GF-1097-17	.025	.025	.5	.066	.5
GF-1097-19	.013	.023	.42	.066	.5
NS-3766-1	.013	.023	.42	.066	.5
NS-6799-9	.025	.023	.42	.066	.5
*Au Plated Pin					

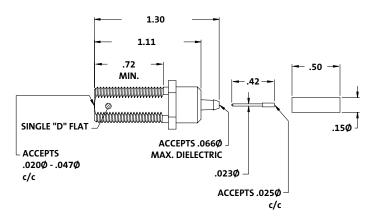


RG-179B/U Coax Connector & RG-179B/U Double Braided Coax Connector

Catalog Number	ΑØ	Thd Flats
GF-1220-1	.066	None
NS-6792-3	.100	SD

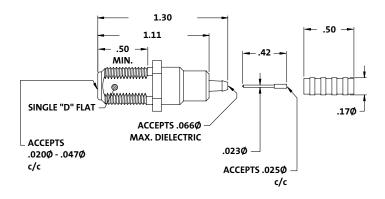


RG-179B/U Female Coax Connector



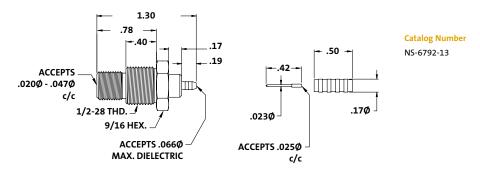
Catalog Number NS-6792-5

RG-179B/U Long Thread Female Coax Connector



Catalog Number GF-1220-3

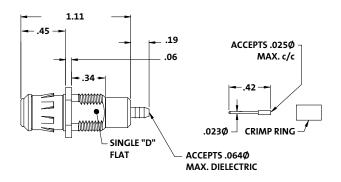
RG-179B/U Double Braided Female Coax Connector



RG-179B/U ½" Thread Double Braided Female Coax Connector

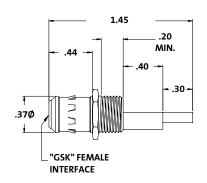
Catalog Number

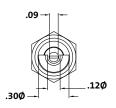
GF-1096-1

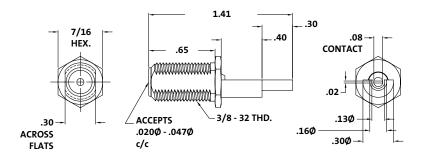


RG-179B/U GSK Female Coax Connector

Catalog Numbe	r Interface	Insulator	
NS-6623-3	GSK Female	PTFE	
NS-6623-7	F Female	PTFE	
NS-6623-1	F Female	PP	



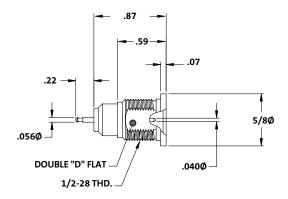




RG-179B/U Direct c/c Solder Coax Connector

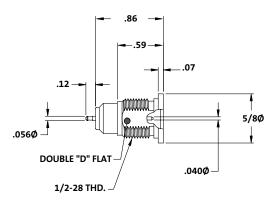






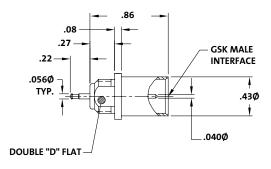
Catalog Number GSK-59-MP

Minimum Penetration Panel Mount GSK Male



Catalog Number NS-3301-1

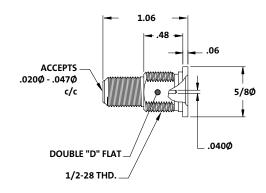
Panel Mount GSK Male



Catalog Number GSK-59-M

Smooth Barrel Panel Mount GSK Male

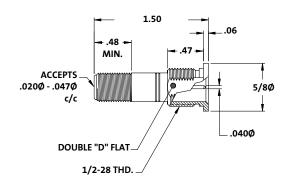
GF-1121-1



GSK Male to F Female

Catalog Number

NS-2080-1

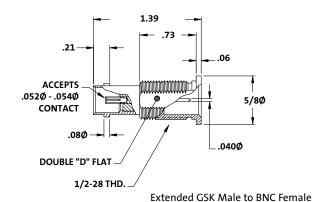


Extended GSK Male to F Female

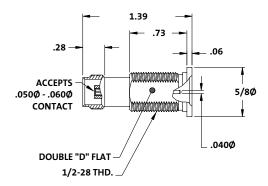
Note: Use GF-1245-1 nut for float mounting

Catalog Number

NS-2080-3

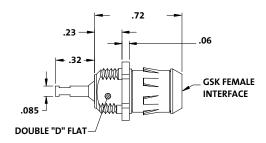


Tel: 800 528 5567 / 623 245 1050 • Fax: 800 344 6358 / 623 939 3538



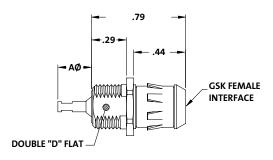
Catalog Number NS-2080-5

Extended GSK Male to 75 Ω TNC Female



Catalog Number GSK-59-F

GSK Female Panel Mount



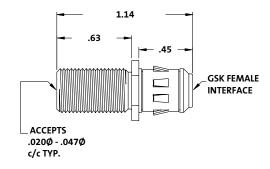
 Catalog Number
 AØ

 NS-3520-1
 .25

 NS-3520-3
 .29

Short Tab GSK Female Panel Mount

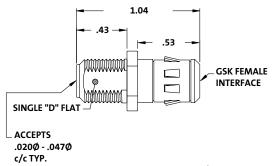
GF-1121-1



GSK Female to F Female

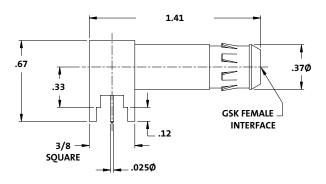
Catalog Number

GF-1121-3

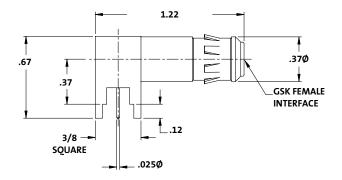


GSK Female SD to F Female

Catalog Number GSK-61-APC/90L

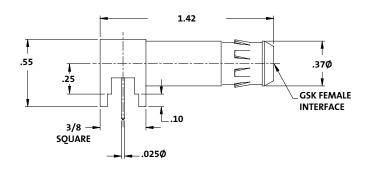


Right Angle Long GSK Female to PCB



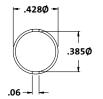
Catalog Number GSK-61-APC/90

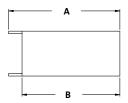
Right Angle GSK Female PCB



Catalog Number GSK-61-APC-90S

Compact Right Angle GSK Female to PCB

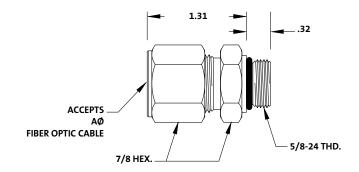




Catalog Number	Α	В	
NS-10897-1	.435	.308	
NC-10007-2	005	960	

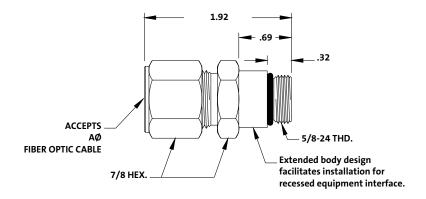
Long GSK PCB Shell

Catalog Number	AØ	
NS-7270-1	.062125	
NS-7270-3	.125187	
NS-7270-5	.187250	
NS-7270-7	.250312	
NS-7270-9	.312375	
NS-7270-11	375 - 437	



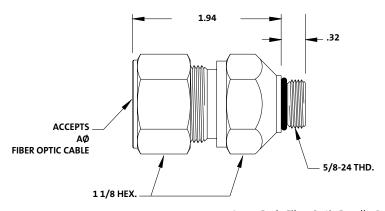
Fiber Optic Bundle Connector

Catalog Number	ΑØ	
NS-7270-21	.062125	
NS-7270-27	187 - 250	



Extended Body Fiber Optic Bundle Connector

Catalog Number	AØ	
NS-7270-13	.250375	
NS-7270-15	.375500	
NS-7270-17	.500625	



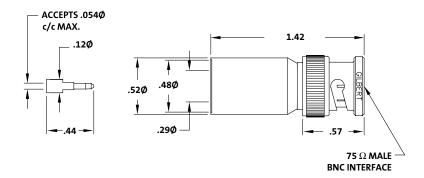
Large Body Fiber Optic Bundle Connector





Crimp Tool Style	Crimp Tool Part Number	Hex Size Body	Hex Size Pin
Α	G-CRT-775	.384 .324	.100 .068
В	G-CRT-480	.475 NA	.108 NA
С	G-CRT-211	.475 NA	.100 NA
D	G-CRT-263	.263 NA	.068 NA
E	G-CRT-255	.255 NA	.068 NA
F	G-CRT-792	.213 NA	.058sq. NA

BNC Connectors

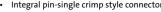


G-BNC-AHS TYPE

Catalog Number	c/c	Crimp Tool	Interface Impedance
G-BNC-6-AHS/312-L	.040	Α	75
G-BNC-6-AHS/312-H	.028	Α	75
G-BNC-6-AHS/322-L	.040	Α	75
G-BNC-6-AHS/322-H	.028	Α	75
G-BNC-6-AHS/342-L	.040	Α	75
G-BNC-6-AHS/342-H	.028	Α	75
G-BNC-6-AHS/357-L	.040	Α	75
G-BNC-6-AHS/357-H	.028	Α	75
G-BNC-6-AHP/312-L	.040	Α	75
G-BNC-6-AHP/312-H	.028	Α	75
G-BNC-6-AHP/330-L	.040	Α	75
G-BNC-6-AHP/330-H	.028	Α	75
G-BNC-8-AHS/460-H	.085	В	50
G-BNC-11-AHS/460-L	.064	С	75
G-BNC-11-AHS/460-H	.045	С	75
G-BNC-11-AHS/480-L	.064	С	75
G-BNC-11-AHS/480-H	.045	С	75
G-BNC-11-AHP/450	.064	С	75
G-BNC-58-AHS/250	.032	Α	50
G-BNC-59-AHS/290-L	.032	Α	75
G-BNC-59-AHS/290-H	.025	Α	75
G-BNC-59-AHS/312-L	.032	Α	75
G-BNC-59-AHS/312-H	.025	Α	75
G-BNC-59-AHS/322-L	.032	Α	75
G-BNC-59-AHS/322-H	.025	Α	75
G-BNC-59-AHS/342-L	.032	Α	75
G-BNC-59-AHS/342-H	.025	Α	75
G-BNC-59-AHS/357-L	.032	Α	75
G-BNC-59-AHS/357-H	.025	Α	75
G-BNC-59-AHP/284-L	.032	Α	75
G-BNC-59-AHP/284-H	.025	Α	75
G-BNC-59-AHP/312-L	.032	Α	75
G-BNC-59-AHP/312-H	.025	Α	75
G-BNC-62-AHS/312	.025	Α	75
G-BNC-142-AHS/223	.039	D	50
G-BNC-213-AHS/460	.089	В	50
G-BNC-214-AHS/480	.089	В	50
G-BNC-216-AHS/480	.089	В	50
G-BNC-223-AHS/290	.035	Α	50

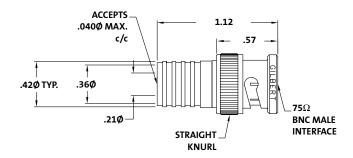
- Separate crimp-on pin
 Attached crimp ring
 Machined brass construction for reliable performance
 Bright Alloy plate on body
 Bright Acid Tin on pin
 Contact our Customer Care Team for availibility of Gold on pin
 Connectors also available in TNC style

Catalog Number	c/c	Crimp Tool	Interface Impedance
GA-BNC-6-AHS/312-L	.040	Α	75
GA-BNC-6-AHS/312-H	.028	Α	75
GA-BNC-6-AHS/322-L	.040	Α	75
GA-BNC-6-AHS/322-H	.028	Α	75
GA-BNC-6-AHS/342-L	.040	Α	75
GA-BNC-6-AHS/342-H	.028	Α	75
GA-BNC-6-AHS/357-L	.040	Α	75
GA-BNC-6-AHS/357-H	.028	Α	75
GA-BNC-6-AHP/312	.040	Α	75
GA-BNC-6-AHP/330	.040	Α	75
GA-BNC-59-AHS/290-L	.032	Α	75
GA-BNC-59-AHS/290-H	.025	Α	75
GA-BNC-59-AHS/312-L	.032	Α	75
GA-BNC-59-AHS/312-H	.025	Α	75
GA-BNC-59-AHS/322-L	.032	Α	75
GA-BNC-59-AHS/322-H	.025	Α	75
GA-BNC-59-AHS/342-L	.032	Α	75
GA-BNC-59-AHS/342-H	.025	Α	75
GA-BNC-59-AHS/357-L	.032	Α	75
GA-BNC-59-AHS/357-H	.025	Α	75
GA-BNC-59-AHP/284	.025	Α	75
GA-BNC-59-AHP/312	.025	Α	75
GA-BNC-62-AHP/312	.025	Α	75
GA-BNC-US-59-HEC	.025	Α	75

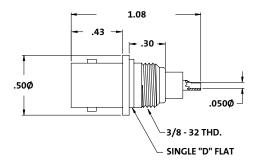


- Integral pin-single crimp style connector
 Attached crimp ring
 Machined Brass construction for reliable performance

- Beryllium Copper captive contact
 Bright Alloy plate on body
 Bright Acid Tin on contact. Contact our Customer Care Team for availibility of Gold
 Connectors also available in TNC style

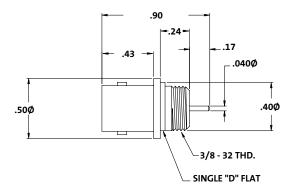


GA-BNC-AHS TYPE



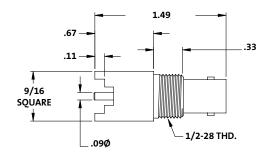
Catalog Number NS-4721-1

75 Ω BNC Panel Mount w/ Solder Cup



Catalog Number NS-4721-3

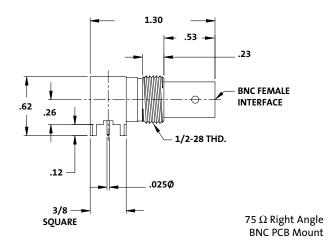
75 Ω BNC Panel Mount w/ Solder Post



Catalog Number NS-6965-1

75 Ω BNC PCB Mount

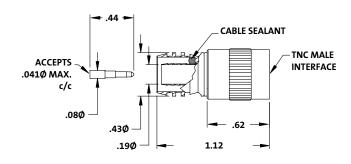
NS-9710-7



TNC Connectors

Catalog Number

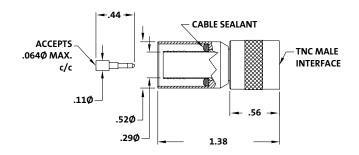
G-TNCW-6-AHS/USA-L



75 Ω Universal TNC Male

Catalog Number

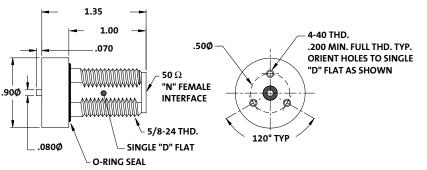
NS-7100-1



75 Ω TNC Male for Belden 9292

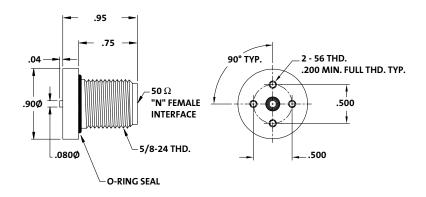






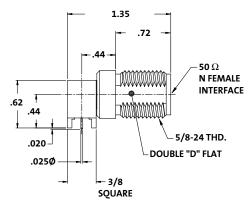
Catalog Number NS-6795-1

50 Ω N PCB Three Hole Mount



Catalog Number NS-6795-3

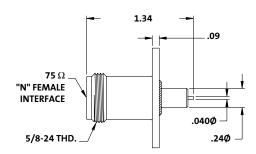
50 Ω N PCB Four Hole Mount



Catalog Number NS-5335-5

50 Ω Right Angle N PCB Mount

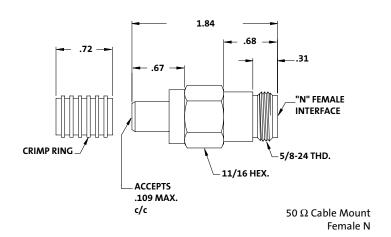
NS-5470-1



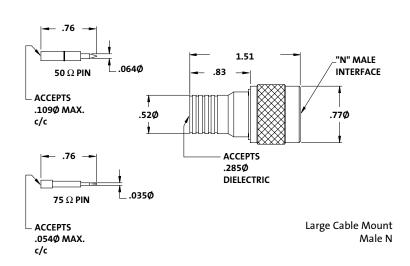
75 Ω Bulkhead Mount N

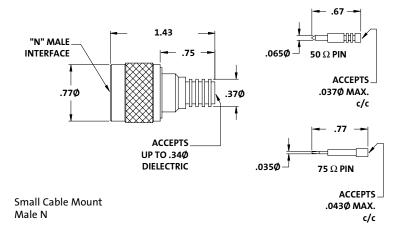
Catalog Number

NS-7791-1



Catalog Number	Cable	Ω	Crimp Tool
GN-214-AHS/480	RG-214/U	50	G-CRT-480
GN-8-213-AHS/460	RG-8/U, RG-213/U	50	G-CRT-480
GN-8-AHS/480-LD	RG-8/U FOAM	50	G-CRT-480
GN-216-AHS/480	RG-216/U	75	G-CRT-211
GN-11-AHS/460	RG-11/U Up to 60%	75	G-CRT-211
GN-11-AHS/480	RG-11/U Over 60%	75	G-CRT-211
GN-375-CX	.375 Cable Flex	75	G-CRT-211
NS-3008-9	RG-11/U	50	G-CRT-480
NS-3008-23	Belden 8214	50	G-CRT-480
NS-3008-29	Belden 9913	50	G-CRT-480

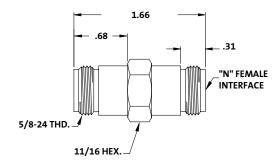




Catalog Number	Cable	Ω	ΑØ
GN-58-B-AHS-250	RG-58/U	50	.250
GN-223-AHS-290	RG-223/U	50	.290
GN-59-AHS/290-L	Low density RG-59/U	75	.290
GN-59-AHS/290-H	High density RG-59/U	75	.290
GN-59-AHS/312-L	Low density RG-59/U	75	.312
GN-59-AHS/312-H	High density RG-59/U	75	.312
GN-59-AHP/284-L	Plenum RG-59/U	75	.284
GN-6-AHS/312-L	Low density RG-6/U	75	.312
GN-6-AHS/312-H	High density RG-6/U	75	.312
GN-6-AHS/342-L	Low density RG-6/U	75	.342
GN-6-AHS/342-H	High density RG-6/U	75	.342
GN-6-AHS/357-L	Low density RG-6/U	75	.357
GN-6-AHS/357-H	High density RG-6/U	75	.357
GN-6-AHP/312-L	Plenum RG-6/U	75	.312

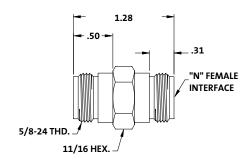
Unless noted, body and pin material is brass, contact is BeCu, insulator is PTFE, plating on components is BA.

Catalog Number	Body Material	Plating
GN-50-SP-J	Brass	Sn
GN-50-SP-I-AI	Aluminum	Chromate conversion



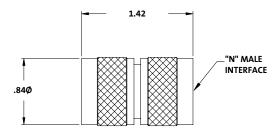
50 Ω N Female - N Female Adapter

Catalog Number	Body Material	Plating
GN-50-SP-F	Aluminum	Chromate conversion

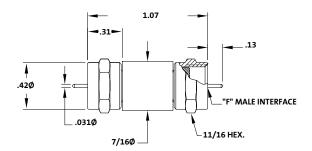


75 Ω N Female - N Female Adapter

Catalog Number	Ω	Body Material	Plating
GN-SP-M	75	Aluminum	Chromate conversion
0292-001-2	50	Stainless Steel	Nickel

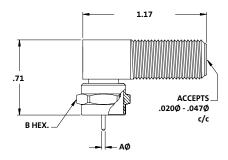


N Male - N Male Adapter



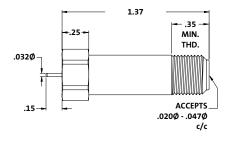
Catalog Number GF-71-M

F Male - F Male Adapter



Catalog Number	ΑØ	B Hex	Contact Plating
GF-MF/90	.025	7/16	Sn
NS-3323-7	.032	1/2	Sn
NS-3323-5	.032	1/2	Au

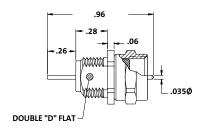
Right Angle F Male - F Female Adapter



Catalog Number NS-6020-1

Straight F Male - F Female Adapter

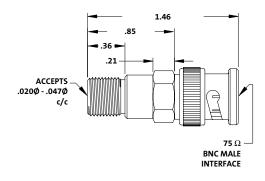
GF-59-CH-A



Panel Mount F Male - Solder Post

Catalog Number

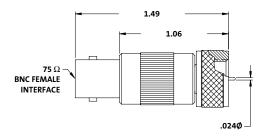
G-BNCF-MF



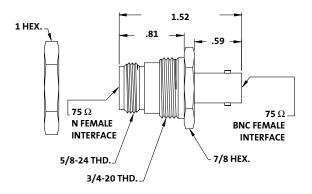
BNC Male - F Female Adapter

Catalog Number

G-BNCF-FM

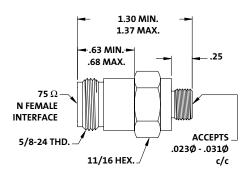


BNC Female - F Male Adapter



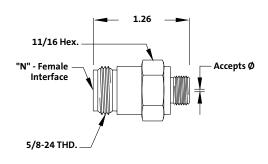
75 Ω N Female - BNC Female Adapter





Catalog Number	NΩ
GN-59-F	75
NS-3299-1	50

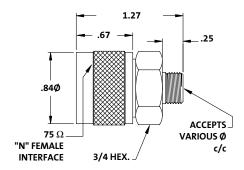
N Female - F Female Adapter



Precision Lab Grade N Female - F Female Adapter

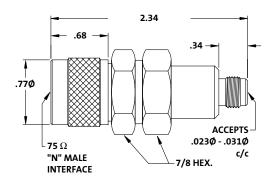
Catalog Number N Ω
GTC-N-F 75

Catalog Number	NΩ
GN-59-M	75
NS-2873-1	50



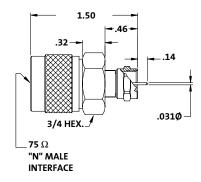
N Male - F Female Adapter

Catalog Number GTC-BAFF-N

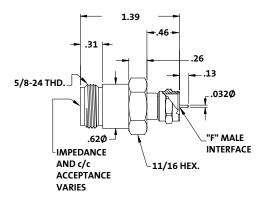


Precision Lab Grade N Male - F Female Adapter

Catalog Number GN-59-AFM



N Male - F Male Adapter

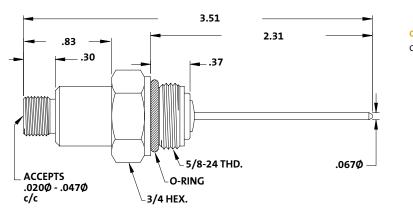


 Catalog Number
 N Ω

 NS-5504-1
 50

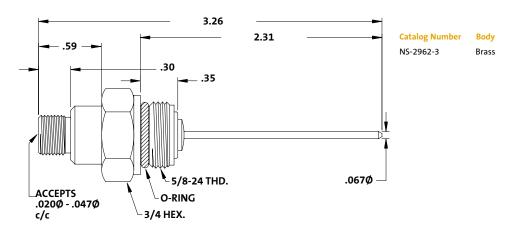
 NS-5504-3
 75

N Female - F Male Adapter



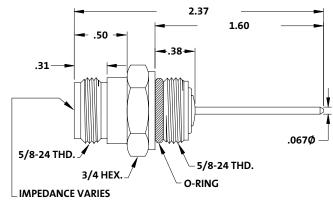
Catalog Number Body
GF-625-CH-T Aluminum

F Female - KS Port Adapter



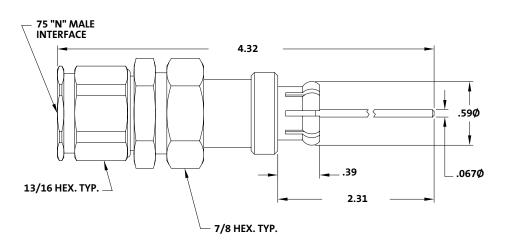
F Female - KS Port Adapter

Catalog Number	NΩ	Contact plating
GN-625-CH-F-T	75	Sn
NS-6870-9	75	Au
NS-6870-7	50	Sn



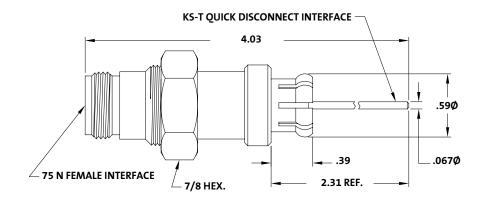
N Female - F Male Adapter

Catalog Number NS-6459-3

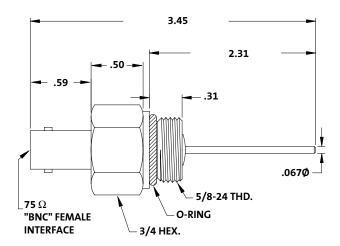


Precision Lab Grade N Male - Quick Disconnect KS Port Adapter

Catalog Number NS-6459-7

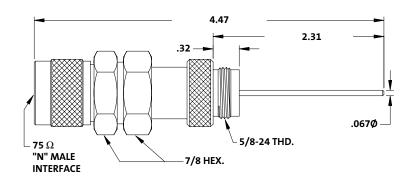


Precision Lab Grade N Female - Quick Disconnect KS Port Adapter



Catalog Number NS-6840-5

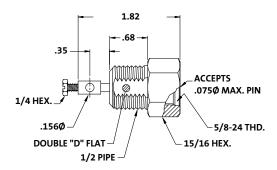
Precision Lab Grade BNC Female - KS Port Adapter



Catalog Number GTC-CH-N-T

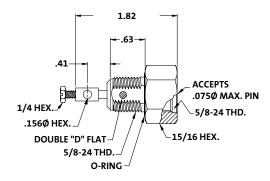
Precision Lab Grade N Male - Disconnect KS Port Adapter





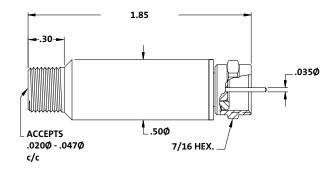
Catalog Number G-KS-PI

1/2" Power insertion adapter



Catalog Number G-KS-PI-S

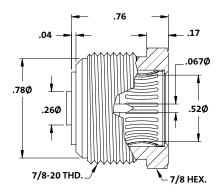
5/8" Power insertion adapter



Catalog Number NS-3222-1

AC Power block

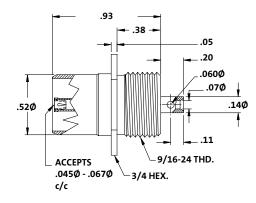
NS-9167-1



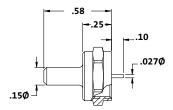
High Current Amplifier/Fiber Node Male

Catalog Number

NS-9168-1

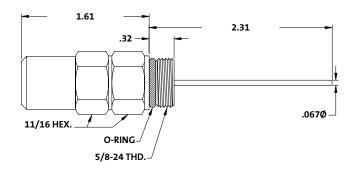


High Current Amplifier/Fiber Node Female



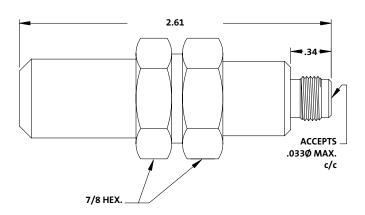
Catalog Number GTR-59-A

Standard 75 Ω , ¼ Watt Terminator



Catalog Number GTR-M-T

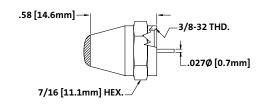
KS Port Terminator



Catalog Number GTC-N-TRM

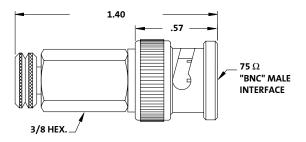
Precision Lab Grade 50Ω N Terminator

NS-3082-1



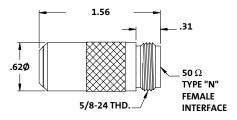
Precision Lab Grade 75 Ω ¼ Watt Terminator

Catalog Number	Ω	
G-BNC-50-TRM	50	
G-BNC-75-TRM	75	



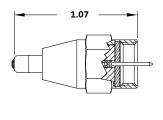
BNC terminator

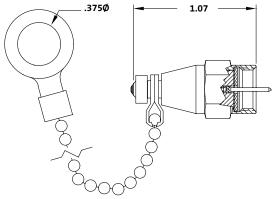
Catalog Number GN-TR-J



Precision Lab Grade 50Ω N Terminator

DataGrade Terminators

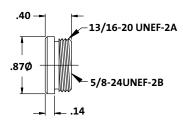




DataGrade Terminator

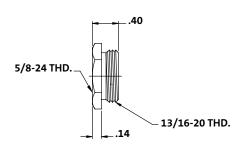
Catalog Number	Chain	Contact Plating	Hex Size
NS-5791-13	w/o	Sn	7/16
NS-5791-3	w	Sn	7/16
NS-5791-9	w/o	Au	7/16
NS-5791-7	w	Au	1/2

Catalog Number G-625-KS



Stainless Steel Round Insert Bushing

Catalog Number NS-2812-3

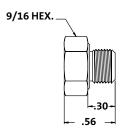


Stainless Steel Hex Insert Bushing

NOTE: Corning Gilbert has also produced many custom-designed insert bushings for unique customer applications.

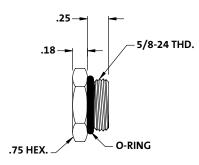
Contact our Customer Care Team for design assistance with special requirements.

Hardware Plugs



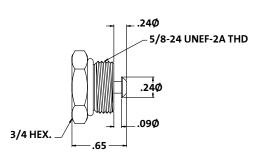
3/8 Port Plug

Catalog Number GF-3/8



5/8 Port Plug

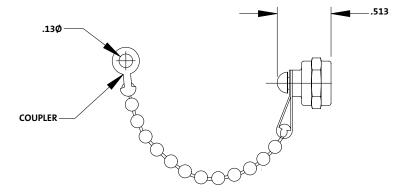
Catalog Number NS-3582-5



5/8 Port Plug w/ Retaining Strap Nub

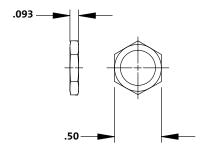
Catalog Number NS-2828-3

Catalog Number	Drive screw	Coupler ID Ø
NS-2969-7	Steel	1/8
NS-2969-11	Stainless steel	3/8
NS-3969-3	Steel	3/8



3/8 Port Cap w/ Chain

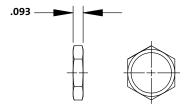
G-375



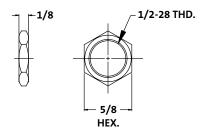
3/8-32 Thd. ½ Hex Nut

Catalog Number

G-375-SPECIAL



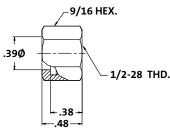
3/8-32 Thd. 7/16 Hex Nut



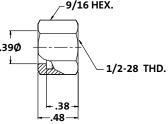
1/2-28 Thd. Hex Nut

Catalog Number GF-1056-1

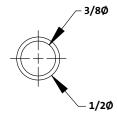
Catalog Number GF-1245-1



Panel Nut for Float Mounting

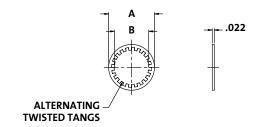


Catalog Number Material Finish GA-1003-3 None Copper GA-1003-5 Aluminum None



3/8 Washer

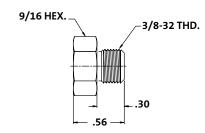
Catalog Number	ΑØ	ВØ	
GF-1057-7	1/2	3/8	
GA-1003-5	5/8	1/2	



Steel Lock Washer with Nickel Plate

Catalog Number

NS-2092-1



Cable Assembly Pin Protector



.085 Semi-Rigid Solder F



N Male VSAT



Headend BNC



Amplifier Housing Jumper



RG-179 F Crimp



UltraEase™ 59 & 6 Jumper

Objectives

Corning Gilbert has available a broad selection of cable assemblies to meet your OEM requirements. Corning Gilbert is able to design and fabricate cable assemblies to our customer's individual electrical and mechanical applications.

- Cable assemblies are 100% RF tested to assure the highest reliablilty.
- High-speed automated cutting and stripping equipment provides consistency and reduced cost.
- Custom packaging including ESD bags can be provided.
- Some of the types we offer include:
 - RG-59/U RG-179B/U RG-6/U RG-11/U $\label{eq:rg-fit} \mbox{So} \mbox{ κ T5 Ω Small diameter }$ semi-rigid and Conformable

Standard applications:

Earth station, TVRO, SET top converter to T.V., Printed circuit board, VSAT, Carrier Band, Process Control Networking.

For special applications, Corning Gilbert can design and fabricate the entire project to your electrical and mechanical specifications, or provide finished product from Corning Gilbert prints.

Contact factory to discuss your company's special requirements.

Catalog Number		Hex SI	ZES	
G-CRT-179	.134	-	-	-
G-CRT-179P	N	۱IL style ،	4 indent	
G-CRT-188	.054	.324	.384	-
G-CRT-199	.054	.100	.384	.475
G-CRT-211	.096	.475	-	-
G-CRT-231	.100	.108	.262	.475
G-CRT-255	.068	.255	-	-
G-CRT-324	.324	-	-	-
G-CRT-335	.096	.360	.475	-
G-CRT-392	.054	.100	.360	.475
G-CRT-41Q	.452	-	-	-
G-CRT-480	.108	.474	-	-
G-CRT-659	.262	.324	-	-
G-CRT-660	.324	.384	-	-
G-CRT-775	.064	.096	.324	.384
G-CRT-792	.058 sq	.213	-	-
G-CRT-804	.262	.324	.384	-
G-CRT-860	.128	.192	-	-
G-CRT-902	.100	.324	.475	-
G-CRT-910	.360	.475	-	-
G-CRT-910-AL	.360	.475	-	-
G-CRT-950	.178	.213	-	-
G-CRT-986	.324	.360	-	-
G-CRT-USA	.360	-	-	-



Mounting Tool for F Connector 98028805



Cable Grip 98028785



G-CPT-6590

Crimp Tools



G-CRT-179



G-CRT-775

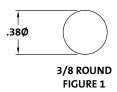


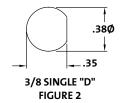
G-CRT-179P

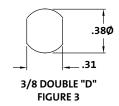
Appendix

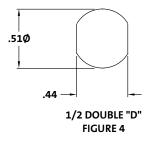
Appendix

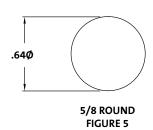
Hole Cutout Sizes	72
Glossary of Terms	73
Index	74-75
Terms and Conditions	76
Application for Credit	77
Contact Information	78
Request Form	79
Reference Notes	80

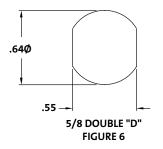


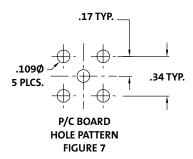


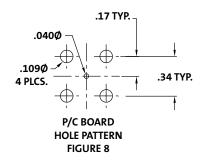


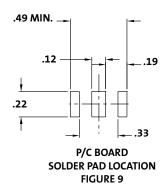












Unless otherwise noted, all body and solder post materials are machined brass, contact material is BeCu, dielectric material is polypropylene or polyethylene, and plating on all metal parts is bright acid tin.

Symbol and Abbreviation Guide

Au Gold ВА Bright Alloy BeCu Beryllium copper вт Bright Acid Tin c/c Center conductor o/c Outer conductor Cad Cadmium D Single D thread flat

DD Double D thread flat

Ni Nickel

NiSn NITIN (Nickel / Tin)

Ω Ohm

PCB Printed circuit board
HDPE Polyethylene
PP Polypropylene
PTFE Teflon
Thd Thread
Ø Diameter

Standard Tolerances

All dimensions are in inches, interpretation per ANSI Y14.5

.XX \pm .010 .XXX \pm .005 Fractions \pm 1/64 Angular \pm 5°

Typical machine surface finish: 32 microinches

Common Materials and Finishes

Beryllium copper: Per ASTM-B196
Cadmium: Per QQ-P-416B
CRES ASTM-582
Brass: Per ASTM-B16
Bright Acid Tin Plate: Per ASTM-B545

Bright Alloy: Per ESFP-1 (Internal Specification)

 ULTEM 100
 Per ASTM D520

 PTFE
 Per ASTM D1710

 Gold plate:
 Per MIL-G-45204

 Nickel:
 Per QQ-N-290

 NITIN:
 Per ASTM B 605-95a

Bright Alloy: Also named Albaloy, refers to a Copper/Tin/Zinc Alloy in approximately a 60/25/15 ratio. This deposit is a bright silver/white in

appearance and provides high tarnish resistance, hardness and abrasion resistance, good solderability and electrical conductivity.

Part Number	Page	Part Number	Page	Part Number	Page	Part Number	Page
.085 Semi-Rigid Solder F	68	G-BNC-59-AHS/290-H	40	G-CRT-USA	69	GFWL-59-AHS/USA	24
383-01-3	49	G-BNC-59-AHS/290-L	40	GF-1007-1	14	GFWL-6-AHS/USA	24
87535502	20	G-BNC-59-AHS/312-H	40	GF-1056-1	66	G-KS-PI	58
98028785	69	G-BNC-59-AHS/312-L	40	GF-1057-7	67	G-KS-PI-S	58
98028805	69	G-BNC-59-AHS/322-H	40	GF-1096-1	29	GN-11-AHS/460	47
Amplifier Housing Jumper	68	G-BNC-59-AHS/322-L	40	GF-1097-1	27	GN-11-AHS/480	47
G-375	65	G-BNC-59-AHS/342-H	40	GF-1097-13	27	GN-214-AHS/480	47
G-375-SPECIAL	65	G-BNC-59-AHS/342-L	40	GF-1097-15	27	GN-216-AHS/480	47
G-625-KS	63	G-BNC-59-AHS/357-H	40	GF-1097-17	27	GN-223-AHS-290	48
GA-1003-3	66	G-BNC-59-AHS/357-L	40	GF-1097-19	27	GN-375-CX	47
GA-1003-5	66	G-BNC-62-AHS/312	40	GF-1097-5	27	GN-50-SP-F	49
GA-1003-5	67	G-BNC-6-AHP/312-H	40	GF-1097-7	27	GN-50-SP-J	49
GA-BNC-59-AHP/284	41	G-BNC-6-AHP/312-L	40	GF-1103-1	15	GN-50-SP-J-AL	49
GA-BNC-59-AHP/312	41	G-BNC-6-AHP/330-H	40	GF-1121-1	33	GN-58-B-AHS-250	48
GA-BNC-59-AHS/290-H	41	G-BNC-6-AHP/330-L	40	GF-1121-1	35	GN-59-AFM	53
GA-BNC-59-AHS/290-L	41	G-BNC-6-AHS/312-H	40	GF-1121-3	35	GN-59-AHP/284-L	48
GA-BNC-59-AHS/312-H	41	G-BNC-6-AHS/312-L	40	GF-1220-1	27	GN-59-AHS/290-H	48
GA-BNC-59-AHS/312-L	41	G-BNC-6-AHS/322-H	40	GF-1220-3	28	GN-59-AHS/290-L	48
GA-BNC-59-AHS/322-H	41	G-BNC-6-AHS/322-L	40	GF-1245-1	66	GN-59-AHS/312-H	48
GA-BNC-59-AHS/322-L	41	G-BNC-6-AHS/342-H	40	GF-3/8	64	GN-59-AHS/312-L	48
GA-BNC-59-AHS/342-H	41	G-BNC-6-AHS/342-L	40	GF-360-59	23	GN-59-F	52
GA-BNC-59-AHS/342-L	41	G-BNC-6-AHS/357-H	40	GF-360-59Q	23	GN-59-M	53
GA-BNC-59-AHS/357-H	41	G-BNC-6-AHS/357-L	40	GF-360-6	23	GN-625-CH-F-T	55
GA-BNC-59-AHS/357-L	41	G-BNC-75-TRM	61	GF-360-6Q	23	GN-6-AHP/312-L	48
GA-BNC-62-AHP/312	41	G-BNC-8-AHS/460-H	40	GF-59-AHS/USA	24	GN-6-AHS/312-H	48
GA-BNC-6-AHP/312	41	G-BNCF-FM	51	GF-59-CH-A	51	GN-6-AHS/312-L	48
GA-BNC-6-AHP/330	41	G-BNCF-MF	51	GF-59-RA-AHS/USA	24	GN-6-AHS/342-H	48
GA-BNC-6-AHS/312-H	41	G-CPT-6590	69	GF-61	4	GN-6-AHS/342-L	48
GA-BNC-6-AHS/312-L	41	G-CRT-179	69	GF-61-A	4	GN-6-AHS/357-H	48
GA-BNC-6-AHS/322-H	41	G-CRT-179	70	GF-61-AA	4	GN-6-AHS/357-L	48
GA-BNC-6-AHS/322-L	41	G-CRT-179P	69	GF-61-A-MOD	3	GN-8-213-AHS/460	47
GA-BNC-6-AHS/342-H	41	G-CRT-179P	70	GF-61-APC	15	GN-8-AHS/480-LD	47
GA-BNC-6-AHS/342-L	41	G-CRT-188	69	GF-61-APC/90	18	GN-SP-M	49
GA-BNC-6-AHS/357-H	41	G-CRT-199	69	GF-61-APC/90-L	18	GN-TR-J	61
GA-BNC-6-AHS/357-L	41	G-CRT-211	40	GF-61-APC/90-S	19	GPF-59	20
GAE 360.11	22	G-CRT-211	69	GF-61-APC/S	16	GSK-59-F	34
GAF-360-11	23	G-CRT-231	69	GF-61-AS	2	GSK-59-M	32
GAF-360-11Q	23	G-CRT-255 G-CRT-255	40	GF-61-PCE/064	17	GSK-59-MP	32
GAF-360-7	23		69	GF-61-PCE/064DD	17 5	GSK-61-APC/90	36
GAF-360-7Q GAF-UST-11	23 22	G-CRT-263 G-CRT-324	40 69	GF-61-S GF-61-SA	3 4	GSK-61-APC/90L GSK-61-APC-90S	35 36
GAF-UST-11Q	22	G-CRT-335	69	GF-6-AHS/USA	7 24	GF-625-CH-T	54
						GTC-BAFF-N	53
GAF-UST-7 GAF-UST-7Q	22 22	G-CRT-392 G-CRT-41Q	69 69	GF-6-RA-AHS/USA GF-71-M	24 50	GTC-CH-N-T	56
G-BNC-11-AHP/450	40	G-CRT-480	40	GF-81	8	GTC-N-F	52
G-BNC-11-AHS/460-H	40	G-CRT-480	69	GF-81-A	8	GTC-N-TRM	60
G-BNC-11-AHS/460-L	40	G-CRT-659	69	GF-81-B	9	G-TNCW-6-AHS/USA-L	43
G-BNC-11-AHS/480-H	40	G-CRT-660	69	GF-81-C	8	GTR-59-A	60
G-BNC-11-AHS/480-L	40	G-CRT-775	40	GF-81-HFB	11	GTR-M-T	60
G-BNC-142-AHS/223	40	G-CRT-775	69	GF-81-HFB-D	11	Headend BNC	68
G-BNC-213-AHS/460	40	G-CRT-775	70	GF-81-HFB-DD	11	N Male VSAT	68
G-BNC-214-AHS/480	40	G-CRT-792	40	GF-81-HP-59	11	NS-10897-1	36
G-BNC-216-AHS/480	40	G-CRT-792	69	GF-81-HP-59-DD	11	NS-10897-3	36
G-BNC-223-AHS/290	40	G-CRT-804	69	GF-81-S	9	NS-2080-1	33
G-BNC-50-TRM	61	G-CRT-860	69	GF-MF/90	50	NS-2080-3	33
G-BNC-58-AHS/250	40	G-CRT-902	69	GF-MI	26	NS-2080-5	34
G-BNC-59-AHP/284-H	40	G-CRT-910	69	GF-UE-59	22	NS-2092-1	67
G-BNC-59-AHP/284-L	40	G-CRT-910-AL	69	GF-UE-59Q	22	NS-2467-1	20
G-BNC-59-AHP/312-H	40	G-CRT-950	69	GF-UE-6	22	NS-2467-3	20
G-BNC-59-AHP/312-L	40	G-CRT-986	69	GF-UE-6Q	22	NS-2467-5	20
,				~			

Part Number	Page	Part Number	Page	Part Number	Page
NS-2467-7	20	NS-5335-5	46	NS-7270-11	37
NS-2718-1	20	NS-5351-1	25	NS-7270-13	37
NS-2793-1	3	NS-5351-3	25	NS-7270-15	37
NS-2794-1	5	NS-5351-7	25	NS-7270-17	37
NS-2812-3	63	NS-5351-9	25	NS-7270-21	37
NS-2828-3	64	NS-5427-1	26	NS-7270-27	37
NS-2873-1	53	NS-5427-3	26	NS-7270-3	37
NS-2962-3	54	NS-5427-5	26	NS-7270-5	37
NS-2969-11	65	NS-5470-1	47	NS-7270-7	37
NS-2969-7	65	NS-5504-1	54	NS-7270-9	37
NS-2980-1	8	NS-5504-3	54	NS-7596-1	10
NS-2980-15	9	NS-5662-1	15	NS-7791-1	47
NS-2980-19	9	NS-5662-1	18	NS-8086-1	2
NS-2980-3	8	NS-5791-13	62	NS-9167-1	59
NS-2980-5	8	NS-5791-3	62	NS-9168-1	59
NS-2980-7	8	NS-5791-7	62	NS-9487-1	19
NS-2980-9	9	NS-5791-9	62	NS-9710-3	19
NS-3008-23	47	NS-5809-1	21	NS-9710-7	19
NS-3008-29	47	NS-5809-11	21	NS-9710-7	43
NS-3008-9	47	NS-5809-15	21	RG-179 F Crimp	68
NS-3082-1	61	NS-5809-19	21	UltraEase 59 & 6 Jumper	68
NS-3139-1	2	NS-5809-23	21		
NS-3175-1	5	NS-5809-25	21		
NS-3222-1	58	NS-5809-27	21		
NS-3243-1	2	NS-5809-5	21		
NS-3292-27	18	NS-5809-7	21		
NS-3292-7	18	NS-5809-9	21		
NS-3299-1	52	NS-6020-1	50		
NS-3301-1	32	NS-6044-1	25		
NS-3323-5	50	NS-6275-1	16		
NS-3323-7	50	NS-6275-7	16		
NS-3396-1	15	NS-6459-3	55 5.5		
NS-3436-17	17	NS-6459-7	55		
NS-3520-1	34	NS-6605-1	17		
NS-3520-3	34	NS-6605-13	17		
NS-3575-1	10	NS-6605-3 NS-6605-7	17		
NS-3575-3 NS-3580-1	11 14	NS-6623-1	17 29		
NS-3580-3	14	NS-6623-3	29		
NS-3580-5	14	NS-6623-7	29		
NS-3580-7	14	NS-6700-1	14		
NS-3580-9	14	NS-6767-9	18		
NS-3582-5	64	NS-6792-11	27		
NS-3587-1	17	NS-6792-13	28		
NS-3587-7	17	NS-6792-3	27		
NS-3594-1	2	NS-6792-5	28		
NS-3624-1	6	NS-6795-1	46		
NS-3624-3	6	NS-6795-3	46		
NS-3624-9	6	NS-6799-9	27		
NS-3766-1	27	NS-6840-5	56		
NS-3969-3	65	NS-6870-7	55		
NS-4721-1	42	NS-6870-9	55		
NS-4721-3	42	NS-6888-1	3		
NS-5197-1	25	NS-6965-1	42		
NS-5197-13	25	NS-7100-1	43		
NS-5197-15	25	NS-7205-23	21		
NS-5197-17	25	NS-7205-25	21		
NS-5197-19	25	NS-7205-31	21		
NS-5197-9	25	NS-7205-37	21		
NS-5210-13	52	NS-7270-1	37		

Corning Gilbert Incorporated Terms and Conditions of Sale

The terms and conditions of sale contained herein (the "Agreement") shall apply to all quotations and offers to sell and purchase orders accepted by Corning Gilbert Inc. ("Corning"). Corning's acceptance of any offer to purchase made by or purchase order issued by buyer is expressly made conditional on the terms and conditions of sale as set forth in this Agreement irrespective of whether the buyer accepts them in writing, by implication or by acceptance of and payment for the goods sold hereunder. These terms and conditions of sale shall govern the contractual arrangement entered into between Corning and buyer with respect to the goods sold hereunder to the exclusion of any terms or conditions of purchase proposed by buyer.

- 1. Quotations and Prices. Unless otherwise specified in writing, all quotations are firm for, and expire, sixty (60) days after the date thereof and constitute offers, provided that budgetary quotations and estimates are for preliminary information only and shall neither constitute offers, nor impose any responsibility or liability upon Corning. Unless otherwise stated in writing by Corning, all prices quoted shall be exclusive of transportation, insurance, taxes, customs fees, duties and other charges related thereto, and buyer shall report and pay any and all such charges and hold Corning harmless therefrom. Prices quoted relate only to the goods referenced in this Agreement and do not include intellectual property, industrial property, or patent rights of any kind, nor shall they include product testing other than Corning's standard tests. Minimum order quantities are \$1000.00 unless otherwise specified on written quotation.
- 2. Delivery, Title and Risk of Loss. Unless otherwise indicated on the face of this order acknowledgement, the delivery term for the goods referenced in this Agreement is FOB (Corning's facility). If the goods referenced in this Agreement are being delivered outside the United States (or its possessions), the applicable delivery term for the goods is DAF (foreign border point of entry) (Incoterms 2000). Title to the goods referenced in this Agreement and risk of loss or damage to the goods shall pass to buyer at the time Corning completes its delivery obligations. Goods held by Corning at buyer's request beyond the scheduled delivery date shall be at buyer's risk and expense. Freight and associated duties incurred by Corning in shipping the goods, if agreed to by Corning, shall be invoiced to buyer. Buyer shall be responsible for expenses incurred by Corning where, at buyer's request, Corning packs product in other than its normal manner.
- 3. Termination or Change. Buyer shall not terminate, suspend performance, reschedule or cancel delivery or issue a "hold" order under this Agreement in whole or in part, without Corning's prior written consent and upon terms that will compensate Corning for any loss or damage resulting from such action. Buyer's liability shall include, but not be limited to, the price of product delivered or held for disposition, the price of services already performed, and for work in process, incurred costs and a reasonable allocation of general and administrative expenses, plus Corning's loss of profits thereon. Any such termination shall be subject to a minimum termination charge of twenty-five percent (25%) of the value of the sales terminated. If delivery of the goods referenced in this Agreement is delayed by buyer, Corning may invoice buyer when Corning is prepared to ship. Corning may invoice Buyer immediately upon termination or cancellation or suspension of any order.
- 4. Payment Terms. Unless otherwise indicated on the face of this order acknowledgement, Buyer shall pay the invoiced amount within thirty (30) days from the date of Corning's invoice. Corning may exercise an option to assess an interest charge of up to 2.5 % p.a. above the current prime rate quoted by the Citibank, N.A. in New York City, New York (but not to exceed the maximum lawful rate). Buyer hereby grants to Corning a purchase money security interest in the goods delivered by Corning to secure the purchase price of such until Corning is paid in full. Unless otherwise agreed, prices shall be quoted and invoices shall be rendered and paid in US currency.
- 5. Taxes. Any tax or related charge that Corning shall be required to pay to or collect for any government in connection with this Agreement, including, without limitation VAT, sales tax or use tax (though excluding tax incurred based on the net income of Corning) shall be billed to buyer as a separate item and paid by buyer, unless a valid exemption certificate is furnished by buyer to Corning.
- 6. Limited Product Warranty. Corning warrants to buyer that the goods referenced in this agreement and delivered to buyer will conform to the relevant technical specifications previously delivered by Corning or, if not previously delivered, then delivered herewith. The foregoing warranty shall be valid for a period of ninety (90) days from the date of delivery. In the event that any goods delivered by Corning do not meet the foregoing warranty, such shall be deemed defective and Corning will give an appropriate credit for the defective good(s) to buyer or, at Corning's expense and option, repair or replace the defective good(s). Either of these alternatives shall be buyer's sole and exclusive remedy in the event of delivery of defective good(s). The foregoing warranty is Corning's sole warranty with respect to any goods delivered to buyer hereunder and is conditioned on (i) all claims regarding any defective goods must be made in writing to Corning within ninety (90) days after delivery of the relevant goods, and (ii) the defective goods shall not have been damaged or destroyed by buyer or its personnel. This warranty applies only to buyer and may not be assigned or extended by buyer to any of its customers or other users of the goods. This warranty does not extend to any system into which the goods are incorporated. Corning shall be allowed a reasonable period to investigate any claim relating to defective goods and shall be given access to buyer's relevant records and data for this purpose. The above warranty does not apply to, and Corning makes no warranties with respect to products that experimental products or prototypes (all of which are provided "AS IS").
- 7. Limitation of Liability. Buyer's sole and exclusive remedy and Corning's sole and exclusive liability to buyer for delivery of defective goods, whether brought under a claim alleging breach of contract, tort injuries, negligence theory, strict liability, class action, or any other legal theory, shall be limited exclusively to crediting buyer in the amount of the purchase price paid for the defective good(s) or repairing or replacing the defective good(s), at Corning's option. In no event will Corning be liable to buyer or any other party, under any circumstances for any special, consequential or indirect damages such as loss of capital, loss of use, substitute performance, loss of production, loss of profits, ever if such damages are reasonably foreseeable. The warranty and remedies provided in Sections 6 and 7 of this Agreement shall apply to the exclusion of any other warranties (express or implied, including the warranties of merchantability and fitness for a particular purpose) or remedies that might otherwise be available under applicable law. No statement made by any Corning employee or other representative or any other course of dealing should be interpreted as expanding the scope of the warranty provided herein.
- 8. Intellectual Property Indemnity. With respect to intellectual property and industrial property matters, Corning's sole and exclusive liability is to indemnify buyer only against valid claims based upon infringement of validly issued U.S. patents and then only with respect to goods comprising Corning's regularly established line of products. This indem nification does not apply to patents covering composite structures or systems into which the goods referenced in this Agreement may be incorporated by buyer. Corning's sole obligation under this indemnification shall be the assumption of the defense of any such suit brought against buyer. Corning shall be given exclusive control of the defense of such claim, including settlement, and buyer, at its own cost, shall assist Corning in the conduct of such defense. Corning's total liability hereunder shall be limited to its out of-pocket costs up to, but not exceeding, the amount paid by buyer as the purchase price attributable to the goods that are the subject of the claim or claims. Buyer assumes and will hold Corning harmless against any patent liability for products manufactured to buyer's design or specifications or specially designed by Corning to meet buyer's require ments. Buyer grants to Corning a royalty-free right to use, for the purpose of making the goods and selling them to buyer, any intellectual property or industrial property right that buyer owns or to which buyer has licensing, sublicensing or "have made" rights.
- 9. Export Control. Buyer certifies that it will not export or re-export the goods furnished under this agreement unless it complies fully with all regulations of the United States relating to such export or re-export.
- 10. Excuse of Performance. Except with respect to Buyer's obligation to make timely payments when due, neither party shall be held responsible for any delay or failure in per formance of any part of this Agreement to the extent such delay or failure is caused by fire, flood, explosion, war strike, embargo, government requirement, civil or military authority, act of God, nature or the public enemy, inability to secure material or transportation facilities, inadequate yield of products despite Corning's reasonable efforts, act or omission of carriers or any other causes beyond its reasonable control.
- 11. Choice of Law. This Agreement and the performance of the parties obligations hereunder shall be governed by the laws of the State of Arizona without regard to its conflicts of laws principles that would have a contrary result.
- 12. Entire Agreement. Except for any written agreement between the parties relating to confidentiality of proprietary information, the terms and conditions contained in the Agreement supersede all prior oral or written understandings between buyer and Corning and shall constitute the entire Agreement with respect to the subject matter of this Agreement. This Agreement shall not be modified or amended except by a writing signed by a duly authorized officer of buyer and Corning.

Application For Credit

(1) " Sold To" Company Name (Legal Entity)	(2) "Ship To" Comp Complete Addi			' Company Name ddress (if different)
(4) Doing Business as or also known as name, if using a trade				
(5) Division, Subsidiary, or Affiliate	of:			
(6) Type of Business:	ion	Partnership	Ę	lndividual
(7) Telephone:		Fax:		
(8) D&B/Trade Registry or Other Re	ference Number:		(9) Year Establish	ied
(10) Initial Order Value \$	(11)	Est. Annual Purchase	e Amount \$	
(12) Principals (names & titles)				
(13) Accounts Payable Point of Con				
Phone	Fax		e-mail	
(14) Please Attach Banking Informa Point of Contact/Address/Phor		t Trade References -		
(15) Audited Financial Statements - (if available).		e Statement are req I be mailed on:	uired & Statement o Publicly held?	f Cash Flow Yes No
(16) Cash Discount Terms—Cash disc invoice and the like, have no be	•		date. Receipt of goo	ods, receipt of
(17) I certify that all information is correct, consideration for any extended credit. collection/attorney's fees will be charge	If it becomes necessary to pu	-		
Printed Name and Title of Authorized Representative			Signature	Date
(18) Please indicate if product ship	ped will be taxable.		Non-taxable (please mexemption certificate or d	
Corning Gilbert Inc. Corporate Credit Service	ces 5310 W. Camelback		1 Tel: 623-845-5613 F	

Contact Information

How To Reach Us

Corning Gilbert Inc. Corporate Headquarters

5310 W. Camelback Rd. Glendale, AZ 85301 U.S.A.

phone: 800 528 5567 (U.S. and Canada)

623 245 1050 (International)

fax: 800 344 6358 (U.S. and Canada)

623 939 3538 (International)

website: www.corning.com/corninggilbert

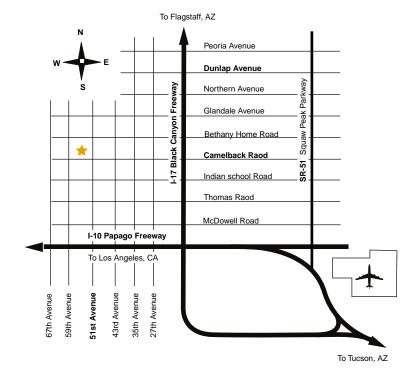
e-mail: info-gilbert@corning.com

From Sky Harbor Airport (Phoenix) to Corning Gilbert ★

Follow signs to I-10 west. Continue on I-10 west approximately 9 miles, then exit 51st Avenue going north (right).

Take 51st Avenue north about 3.23 miles to West Camelback Road., turn west (left). On West Camelback Road, drive west approximately .25 miles to 53rd Avenue.

Corning Gilbert is on the (right) side of 53rd Avenue (5310 West Camelback Road). Location is marked as an orange star on the map to the right.



Corning Gilbert Inc. 5310 W. Camelback Rd. Glendale, AZ 85301-7597

Tel: 800 528 5567 (U.S. and Canada)

623 245 1050 (International) Fax: 800 344 6358 (U.S. and Canada)

623 939 3538 (International)

www.corning.com/corninggilbert info-gilbert@corning.com

(Box Area for Internal Use Only)	
Date:	
Quote #:	
Date Received:	

Contact:		
Billing Address:		
	Tel:	
	Fax:	
	e-mail:	
Shipping Information		
Packing Code:	Req. Ship Date:	
P.O. #:	Ship To:	
Ship Via:		
Partial: (Y/N)		
Comments:	Part Number/Description Quanti	ty

Corning Gilbert Inc. has made every effort to assure the accuracy of the information contained herein. We are, however, not responsible for any errors or omissions. In keeping with ongoing product improvement, we reserve the right to make product changes at any time without notice. We will be pleased to assist you in selection of the proper connector for your application. However, the final responsibility for assuring that the product selected is suitable for the application rests with the user.



	Part Number/Description	Quantity
1		
2		
3		
4		
5		
6		
7		
8		
9		
10		
	ΤΟΤΔΙ	

MOQ-Minimum Order Quantity & MOV-Minimum Order Value may be applicable. Quote valid 60 days Corning Gilbert standard terms and conditions apply. Ex Works, Phoenix, AZ. Net 30 days/upon approval of credit. In order to ensure accuracy, please reference quote number on all return correspondence.

Shipment schedules reflect current stock/manufacturing levels and are subject to change.

Parts will be packaged in accordance with Corning Gilbert's standard packaging. Special packaging may be requested at additional charge.

Reference Notes	

© 2003 Corning Gilbert Inc. All rights reserved.

Printed in U.S.A.